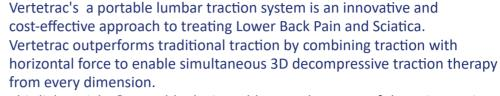
VERTETRAC

3D Mobile Spinal Decompression



This lightweight & portable device addresses the cause of the pain, not just its symptoms.

During treatment with Vertetrac, your patients enjoy complete freedom of movement as you provide superior results in less time and at a fraction of the cost.

Why Meditrac ?

Meditrac is a leader in the development testing and manufecture of innovetive medical devices for the ambolatory non-sergical treatment of spinal disorders. The "Traction on the Move" concept, developed by a team of ortopedic surgeons, combines the benefits of traction therapy with freedom of movment for rapid relief and a sense of well-being.

Why to choose the Vertetrac

- Safe and effective treatment.
- No drugs, hospitalization or surgery neede.
- Vertical, horizontal, symetrical & asymetrical treament options.
- Complete freedom of movment.
- Only 30 minutes per treatment session.
- Compact, portable and easy to use.
- Insurance reimbursable for clinic.
- Radiculopathy.
- Spinal stenosis due to disc herniation.

Asymmetric traction



Treatment of Idiopathic Scoliosis

D.B.S. (Dynamic Brace System) for Treatment of idiopathic Scoliosis D.B.S. is an attachment that adjusts traction combined with horizontal pressure force locating it on the apex of the curve. D.B.S. is designed for a few short daily treatments, according to each patients need.

D.B.S





VERTETRAC

Traction on the Move By Meditrac

Results that Count

Clinical Facts

Traction decreases intra-discal pressure on the nerve root and dural sac.

Disc disorders are accompanied by muscle spasm and reduced transfer of fluid which accelerates disc degeneration. Research shows that transfer of fluid is essential for the normal biomechanics of the disc and is possible when the spine us in motion.

Treatment with Vertetrac is based on combining motion with traction which simultaneously decreases pressure, enables fluid exchange, improves Range of Motion (ROM) and promotes recovery.

Indications for use:

- All lumbar disc disorders of primary and secondery origin.
- Lunbar back disorders caused by malalignment of the apophyseal joints.
- Lumbar back disorders caused by Spondyloarthrosis.
- Scoliosis (Juvenile, adolesent or adult).
- Radiculopathy.

Customizable

Costeffective

Compact & user friendly


Complete freedom of movement



Redirection of Forces schematic diagram



X-Ray Results: Vertetrac expends intervertebral space

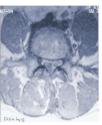




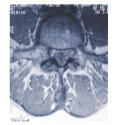
Intervertebral scpace measured at 12mm

e Intervertebral scpace measured at 15mm

MRI Reasults: Vertetrac Successfully Treats L.B.P



Before Treatment



After Treatment

Warning & Precautions

- According to the FDA in the USA the sale of this device is restricted to individuals by or on the order of a physician only.
- The instructions provided by your health care provider should be followed precisely.
- Do not exceed the recommendations of your health care provider
- The Vertetrac carries the CE mark