

Versa

1 Drawer Front: 1 Side 4.7 ft ³

Access 5000

2 Drawer Front; 2 Side 5.2 ft ³

Competitive Table

2 Drawer Front; 3 Side 4.2 ft ³

* Measurements are approximate



Available in 12 standard colors


Recommended



24-Black









Also available






21-Clamshell 22-Gunmetal 23-Feather














Versa



Leading-edge design & added versatility help you enhance care across patient populations

The Versa Exam Table readily and cost-effectively adapts to your changing patient and practice needs.



HIGHLY CUSTOMIZABLE

- Easy-connect, removable upholstery top is available in standard & pediatric configurations
- · Add options as needed to economically meet practice requirements



IMPROVED PATIENT EXPERIENCE

- Large, sturdy step with integral, anti-slip surface enhances patient safety
- Stable, cushioned platform with 500-Ib patient weight capacity comfortably supports patients of all builds
- Optional multi-position patient-assist handles sized for more confident transitions and easier patient self-positioning
- Seamless upholstery & integral step surface offer easy cleanability and infection control



MORE ERGONOMIC ACCESS

- Rounded corners and softened edges throughout safeguard patients and caregivers, while improving patient access
- Pass-through side drawer purposefully positioned at waist height to reduce bending and twisting
- Front drawer strategically positioned so caregivers do not infringe on a patient's personal space

Product Specifications

Weight capacity: 500 lbs. (226 kg)

Seat height: 32.5" (82.55 cm)

Length: 58"; extendable to 72" (147.3 cm-182.9 cm)

Pediatric table length: 51"; expandable to 65" (129.5 cm-165.1 cm)

Pediatric table width: 26" (66 cm)

Leg extension length: 14" (35.5 cm)

Upholstery width: 27.25" (69.2 cm)

Front storage drawer: 21.3" x 19.75" x 4.25" (59.9 cm x 50.1 cm x 9.7 cm)

Side storage drawer: 23.6" x 35.75" x 7.6"
(57.5 cm x 90.8 cm x 19.3 cm)

Paper roll holder: accommodates up to 21" paper rolls

UL certified: IEC60601-1 Ed. 3.1

Standard Features

- Industry-best 5-year warranty

Easy-connect, removable upholstery top

Large, sturdy patient step with integral anti-slip surface

 Easy-to-clean, seamless upholstery available in 12 standard color choices

 Numerous additional custom colors available to choose from

Two side drawer dividers for organization

Optional Features

Hospital-grade electric receptacle

Paper fastener strap on standard top offers convenience

Patient assist handles

- 120VAC, 60Hz

60-Watt front drawer heater

- 5° pelvic tilt

Ergonomic Stirrups

- Footrest pad



Models

Standard model:1000AX-XXDX-XXX-_ [2 digit color code]

Standard model with pelvic tilt,
front drawer heater and outlet:
1000AX-XSDT-RHX- [2 digit color code]

Standard model with assist handles:1000AX-HXDX-XXX-__[2 digit color code]

Pediatric model:1000PX-XXDX-XXX-_ [2 digit color code]

Optional Accessories

98464 – Stainless Steel Treatment Pan

3500286 – Deluxe articulating knee crutches with assembly kit

- 100253 - Urology Drain Pan System

3500288 – Front Drawer Dividers

 3500347 – Brewer Welch Allyn[®] Exam Light / IV Bracket (factory installed)

 3500398 – Brewer Welch Allyn® Exam Light / IV Bracket (field installed)

- 3500237 - Paper Fastener Strap

- 3500077 - Footrest Pad

* Product specification measurements are approximate and may vary +/- 0.5"





